Your world

Grammar: he/she/they • his/her Vocabulary: Countries • Adjectives Everyday English: Numbers 11-30



2 CD1 16 Listen and repeat.


SHE'S FROM JAPAN

he/she, his/her

1 CD1 17 Read and listen.



3 CD1 18 Read, listen, and repeat.





Her name's Yuka. She's from Japan.

CD1 17 Listen and repeat.

2 Stand up and practice.



GRAMMAR SPOT

she's = she is he's = he is

►► Grammar Reference 2.1–2.2 p. 119



CD1 19 Listen and check. Repeat the sentences.

2 CD1 20 Listen and repeat the questions.

What's his name? Where's he from? What's her name? Where's she from?

3 Ask and answer questions about the people in the photographs.



GRAMMAR SPOT 1 Where's = Where is

2 Complete the questions with *is* or *are*.

she from? he from? you from?

►► Grammar Reference 2.3 p. 119

PRACTICE

Seoul

Cities and countries

1 Where are the cities? Ask and answer.

Miami São Paulo

Tokyo

Beijing Sydney

Mexico City Montreal

Los Angeles London



CDI 21 Listen and check.

2 Work with a partner.

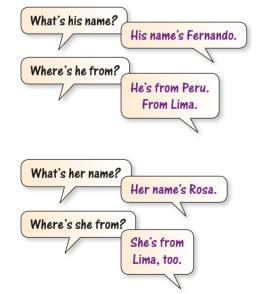
Student A Look at the photos on this page.Student B Look at the photos on page 132.

Ask questions and write the answers.




Talking about you

3 Ask about the students in the class.
























4 CD1 22 Listen and complete the conversation. Practice it.

	Jul	iana Hello, I'm Juliana. Wha	at's <u>your</u> name?		
	Br	uno name's Bruno	О.		
	J	Hello, Bruno. Where are you	1?		
	В	from Brazil. Whe	re are you from?		
	I	Oh, I'm from Brazil, too	•		
	B Really? I'm from São Paulo, too!				
	J Oh, nice to meet you, Bruno.				
	,	——	•		
5	CD1 23 Listen and write the countries.				
	1.	Luis: <u>Mexico</u> Akemi:			
	2. Charles: Mike:				
	3. Loretta and Jason:				
6	Ma	tch the questions and answer	s.		
	1.	d Where are you from?	a. His name's Bruno.		
	2.	What's her name?	b. He's from São Paulo.		
	3.	What's his name?	c. It's in Canada.		
	4.	Where's he from?	- d ∕ I'm from Brazil.		
	5.	☐ What's this in English?	e. Fine, thanks.		

CD1 24 Listen and check.

7. Where's Montreal?

6. How are you?

With a partner, cover the answers. Practice the questions and answers. Then cover the questions. Practice again.

f. Her name's Mi-young.

g. It's a computer.

Check it

Put a check (✓) next to the correct sentence.					
1.	My name Yuka.	4.	He's from Brazil.		
✓	My name's Yuka.		His from Brazil.		
2. 🗌	What's he's name?	5.	Where she from?		
	What's his name?		Where's she from?		
3.	"What's his name?" "Kevin."	6.	What's her name?		
	"What's her name?" "Kevin."		What's she name?		

10 Unit 2 • Your world 11

READING AND SPEAKING

Where are they from?

CD1 25 Read and listen.



2	Complete	the sentences.	
	Complete	the sentences.	

1. Holly is from in Canada.
2. She's a
3. Her is in the center of Montreal.
4. Claude is from
5. He's a
6. His hospital is in the of Montrea
7. They in New York.
8. They are

about Claude and Holly. Ask a partner. name? Where from?

3 Write questions with *What* ...? and *Where* ...?

Vnai name: Vhere school?	Where hospital?

GRAMMAR SPOT				
Write is or are.				
She a teacher.				
He a doctor.				
They from Canada.				
Grammar Reference 2.4 p. 119				

4 CD1 26 Listen to Claude and Holly. Complete the conversations.

This is a photograph of Claude and Holly Duval

from Montreal in Canada. They are on vacation in New York City. Holly is from Canada and Claude is

	L		
1. fai	ntastic 🙂	building	
C	What's this	s <u>building</u> ?	
Н	It's the Em	pire State Building!	
	It's	!	
2. aw	rful 🖰	weather	
C	Oh, no! Lo	ook at the	!

3.	really good	\odot	hamburger	
H Wow! Look at my				

H Ugh! It's ___

It's fantastic! **C** My hamburger is _ , too!

. be	autiful	Look	
C	Wow!_		at Central Parl
Н	It's	!	
	_		



CDI 26 Listen and check. Practice the conversations.

EVERYDAY ENGLISH

Numbers 11-30

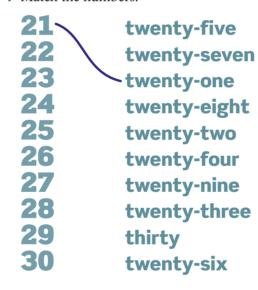


- 1 Say the numbers 1–10 around the class.
- 2 CD1 27 Listen, read, and repeat.

11	12	13	14	15
eleven	twelve	thirteen	fourteen	fifteen
16	17	18	19	20
sixteen	seventeen	eighteen	nineteen	twenty

Say the numbers 1–20 around the class.

- **3** Write the numbers your teacher says (between 1 and 20). Say the numbers your teacher writes.
- 4 Match the numbers.



CD1 28 Listen and repeat. Say the numbers 1–30 around the class.

5 CD1 29 Listen and circle the numbers you hear.

1. 22	12	10	2
2. 17	15	16	1
3. 21	29	19	9
4. 11	7	17	2
5. 23	3	13	3

6 Work with a partner.

Student A Write five numbers. Say them to your partner. Student B Write the numbers you hear. 14 24 ...

7 Look at the pictures. How old is he/she?

